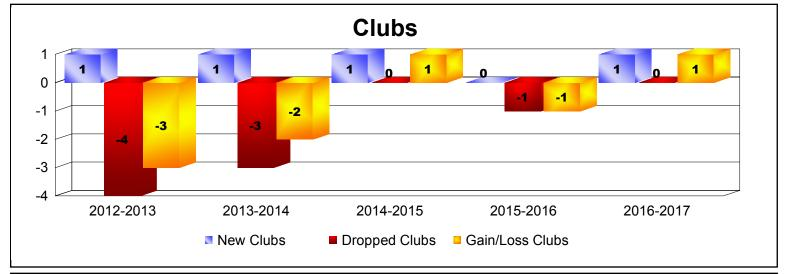
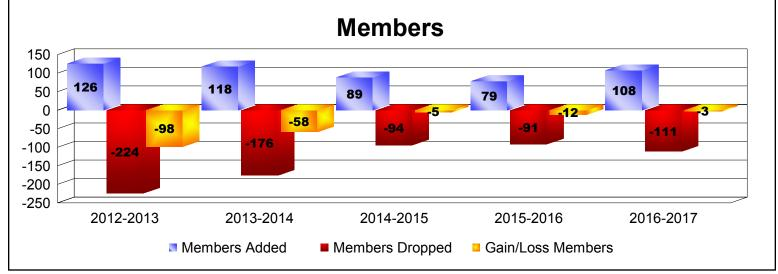
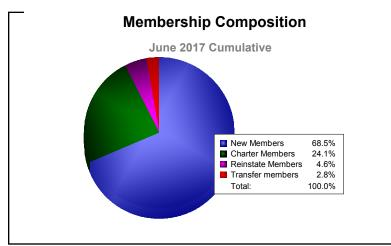
District 118 K

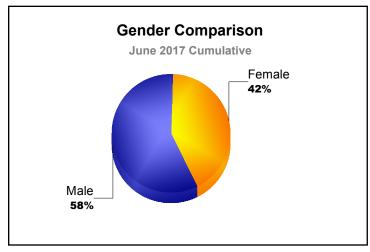
As of June 2017 Cumulative

Year	New Clubs	Dropped Clubs	Gain/ Loss Clubs	New Members	Charter Members	Reinstate Members	Transfer Members	Total Member Added	Total Members Dropped	Gain/ Loss Members
2012-2013	1	-4	-3	63	25	33	5	126	-224	-98
2013-2014	1	-3	-2	95	20	2	1	118	-176	-58
2014-2015	1	0	1	55	26	0	8	89	-94	-5
2015-2016	0	-1	-1	73	3	2	1	79	-91	-12
2016-2017	1	0	1	74	26	5	3	108	-111	-3
Average	1	-2	-1	72	20	8	4	104	-139	-35









MBR0065 Page 1 of 1 7/21/2017 12:53:29PM